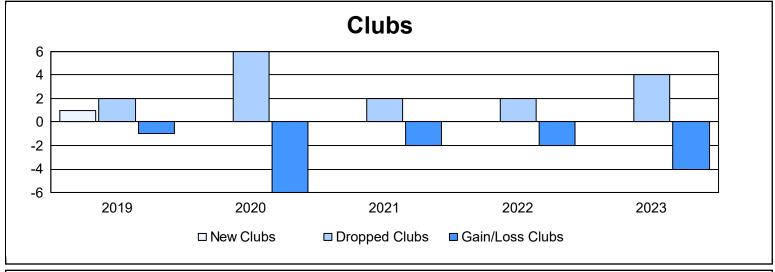
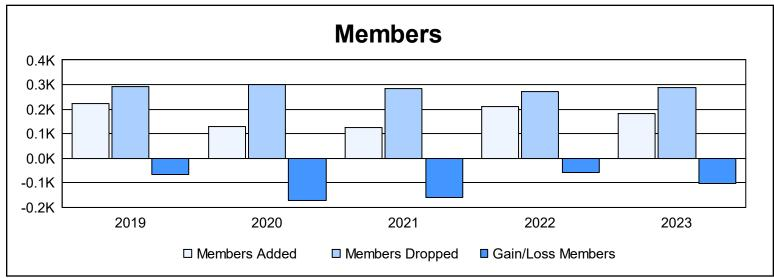
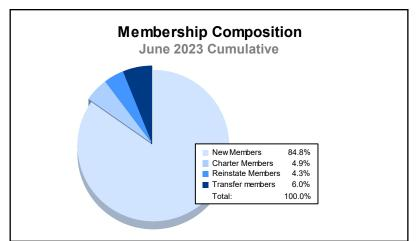
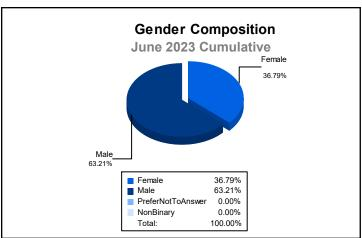
District 24 I As of June 2023 Cumulative

Year	New Clubs	Dropped Clubs	Gain/ Loss Clubs	New Members	Charter Members	Reinstate Members	Transfer Members	Total Member Added	Total Members Dropped	Gain/ Loss Members
2018-2019	1	2	-1	169	32	5	18	224	290	-66
2019-2020	0	6	-6	98	11	3	18	130	301	-171
2020-2021	0	2	-2	94	1	3	26	124	283	-159
2021-2022	0	2	-2	179	2	22	8	211	270	-59
2022-2023	0	4	-4	156	9	8	11	184	288	-104
Average	0	3	-3	139	11	8	16	175	286	-112









MBR0065 Page 2 of 2 5/10/2024 0:28:18PM